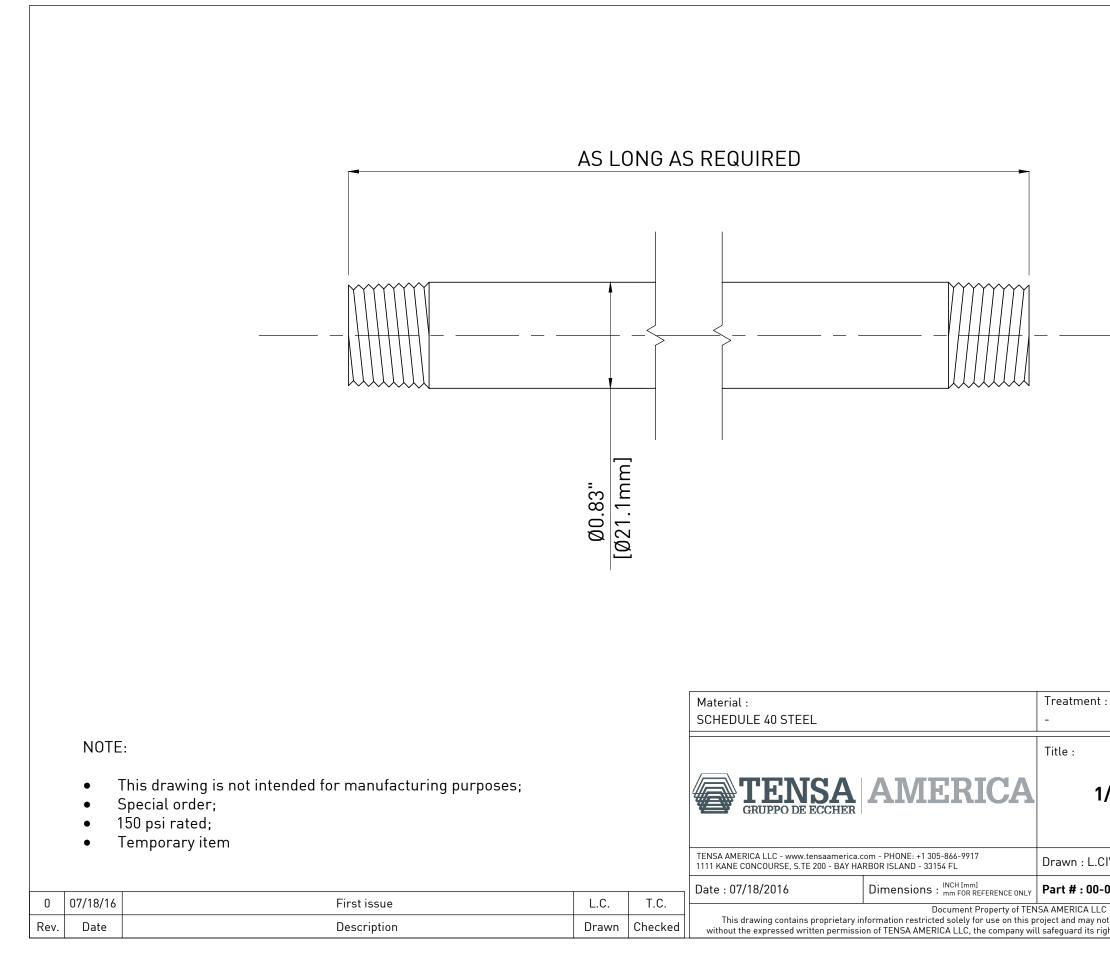
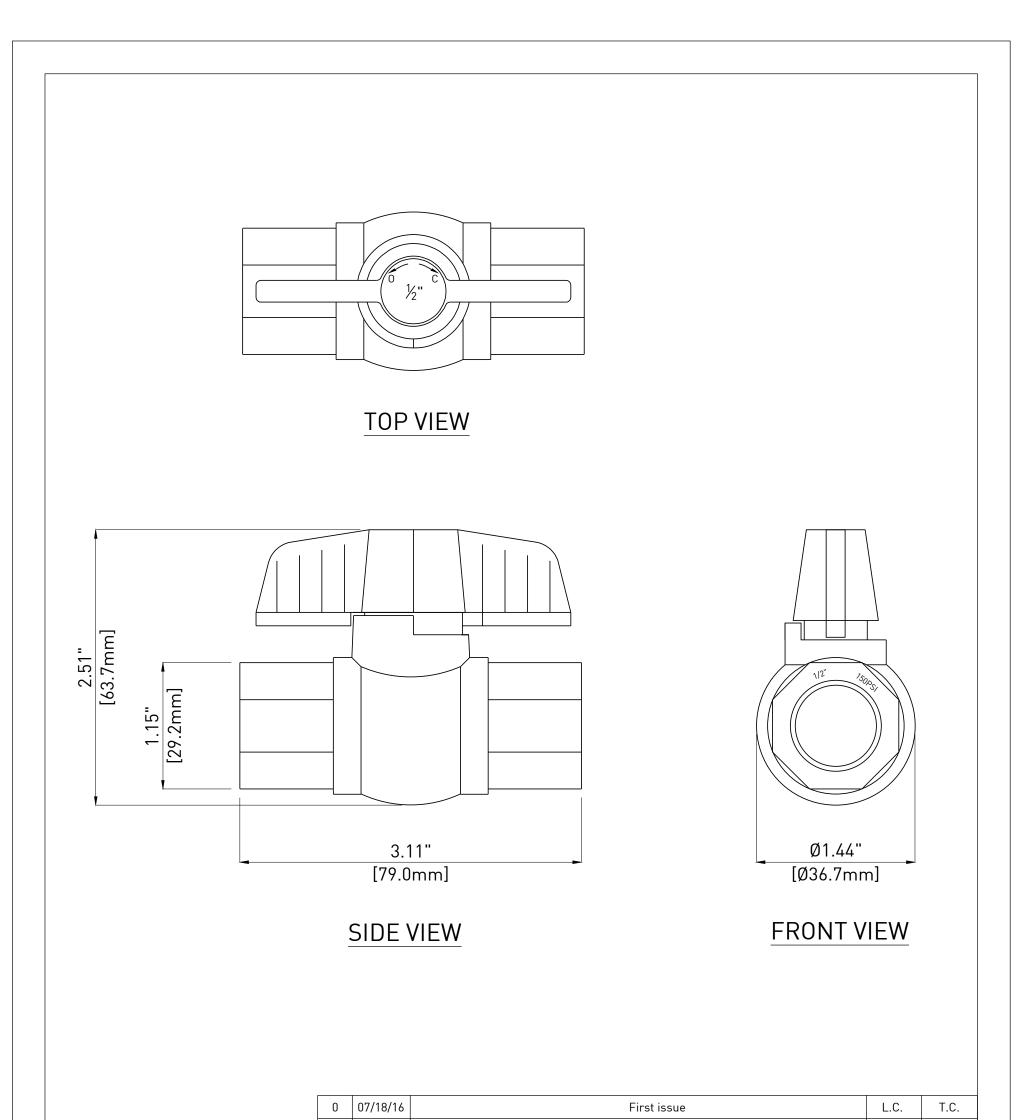


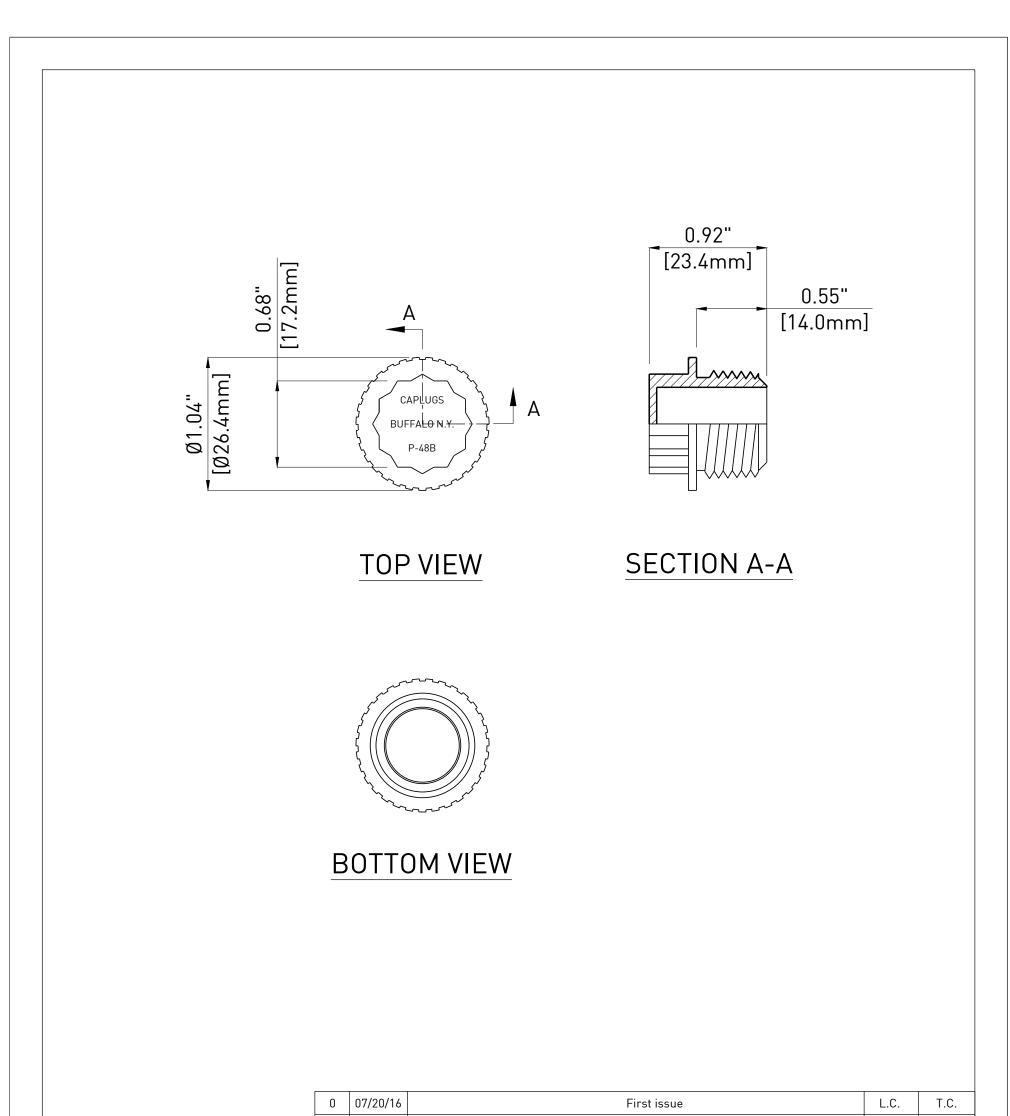
tment :	
LASCO Fit	tings Inc
1/2" NPT PI	-
_	-
1/2" NPT PI	PENIPPLE



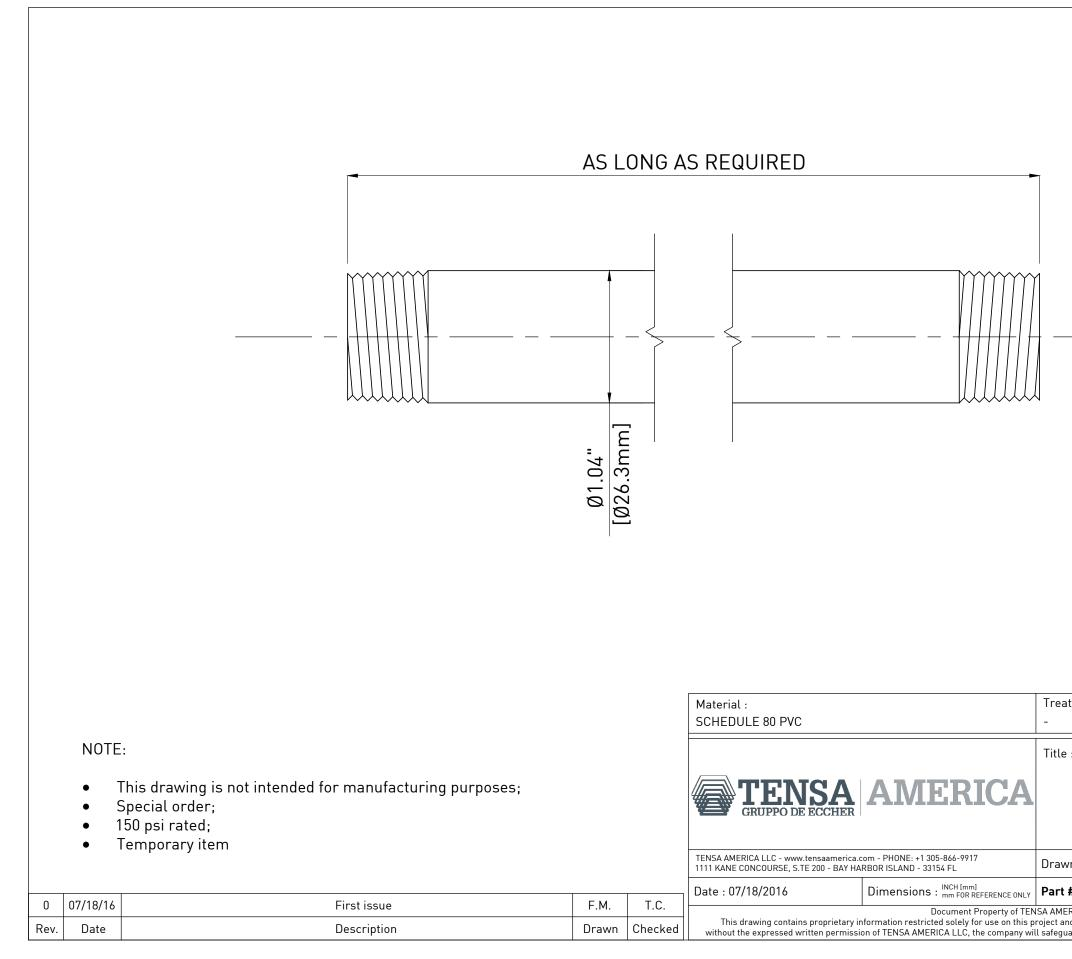
:	
1/2" NPT PI	PE NIPPLE
n : L.CIVATI	Checked : T.CICCONE
# : 00-01-03-M	Code : -
RICA LLC d may not be reproduced in who ard its rights according to the civ	le or in part. For any other use /il and penal previsions of the Law.



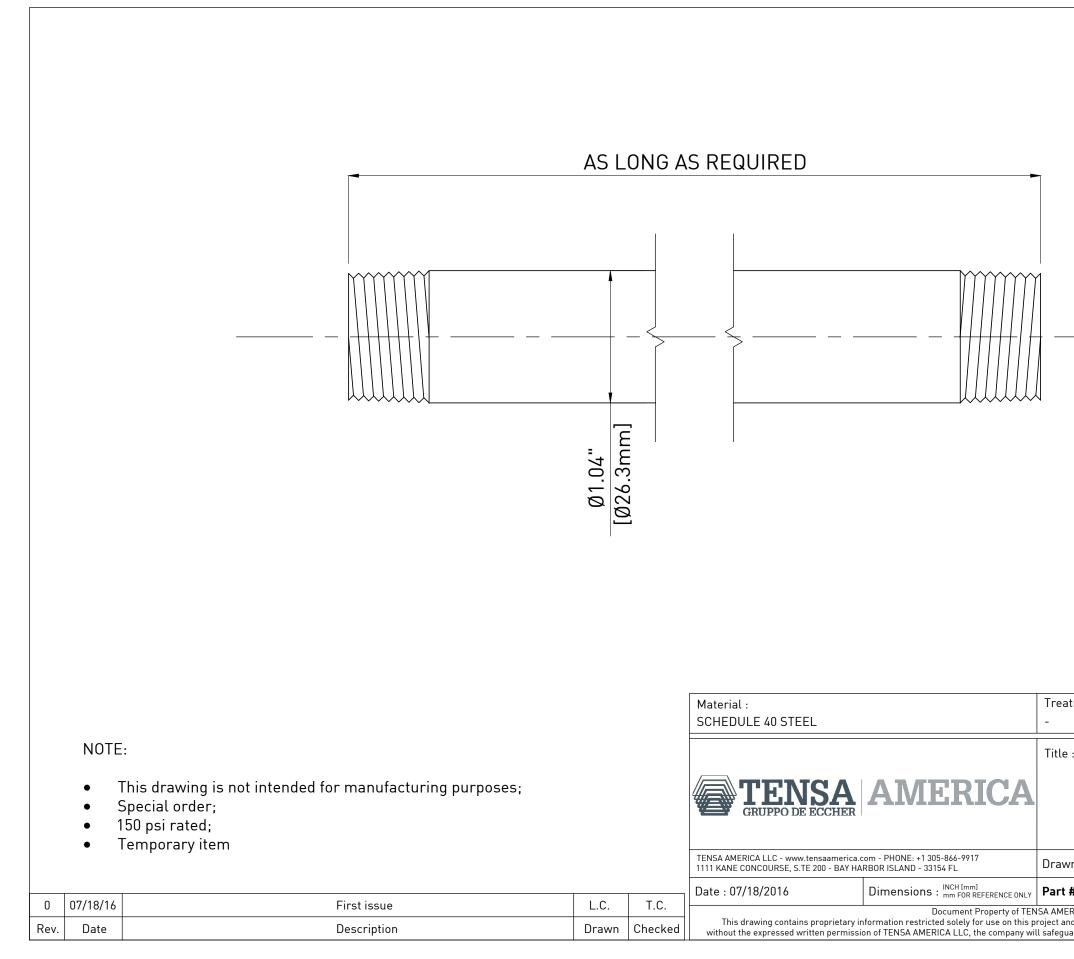
	Rev.	Rev. Date Description Drawn Check						Checked
<ul> <li>NOTE:</li> <li>This drawing is not intended for manufacturing purposes;</li> <li>All dimensions are measured;</li> <li>150 psi rated;</li> <li>Temporary item</li> </ul>	Mater SCHE	ial : DULE 40	PVC			Treatment : -		
		GRUPP	O DE ECCHER	AMERICA	Title : Mueller Streamline Co. 1/2" NPT BALL VALVE coupling with 1/2" NPT PIPE NIPPLE 00-01-03			•
				com - PHONE: +1 305-866-9917 RBOR ISLAND - 33154 FL	Drawn : L.C	CIVATI Chec	ked : T.CICO	CONE
	Date :	07/18/20	16	Dimensions : INCH [mm] mm FOR REFERENCE ONLY	Part # : 00-	•01-04 Code	: 107-133	
				Document Property of TEN nformation restricted solely for use on this p on of TENSA AMERICA LLC, the company wil	roject and may n	ot be reproduced in whole or in p		



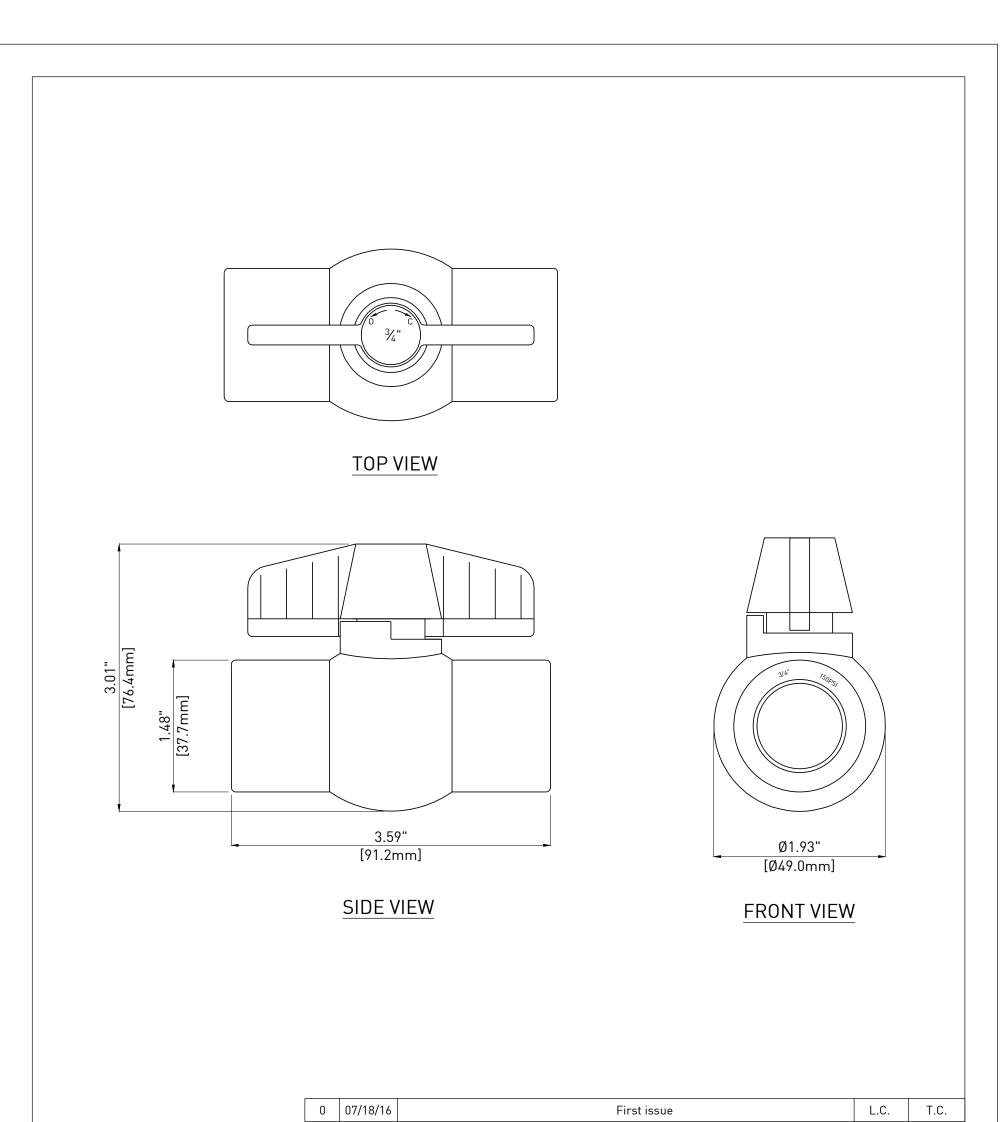
	Rev. Date Description						Drawn	Checked
NOTE.	Mater High		olyethylene- a	ccording to ASTM D3350		Treatment : -		
<ul> <li>NOTE:</li> <li>This drawing is not intended for manufacturing purposes;</li> <li>All dimensions are measured;</li> <li>150 psi rated</li> </ul>		<b>TE</b> GRUPP	NSA o de eccher	AMERICA	Title : CAPLUGS (Buffalo N.Y.) 1/2" NPT PLUG for PROTECTION CAP			
				com - PHONE: +1 305-866-9917 ARBOR ISLAND - 33154 FL	Drawn : L.C	CIVATI Check	ked : T.CICO	CONE
	Date :	07/20/201	6	Dimensions : INCH [mm] mm FOR REFERENCE ONLY	Part # : 00-	01-05 Code	: P-48B	
				Document Property of TEN nformation restricted solely for use on this p ion of TENSA AMERICA LLC, the company wil	roject and may no	ot be reproduced in whole or in p		



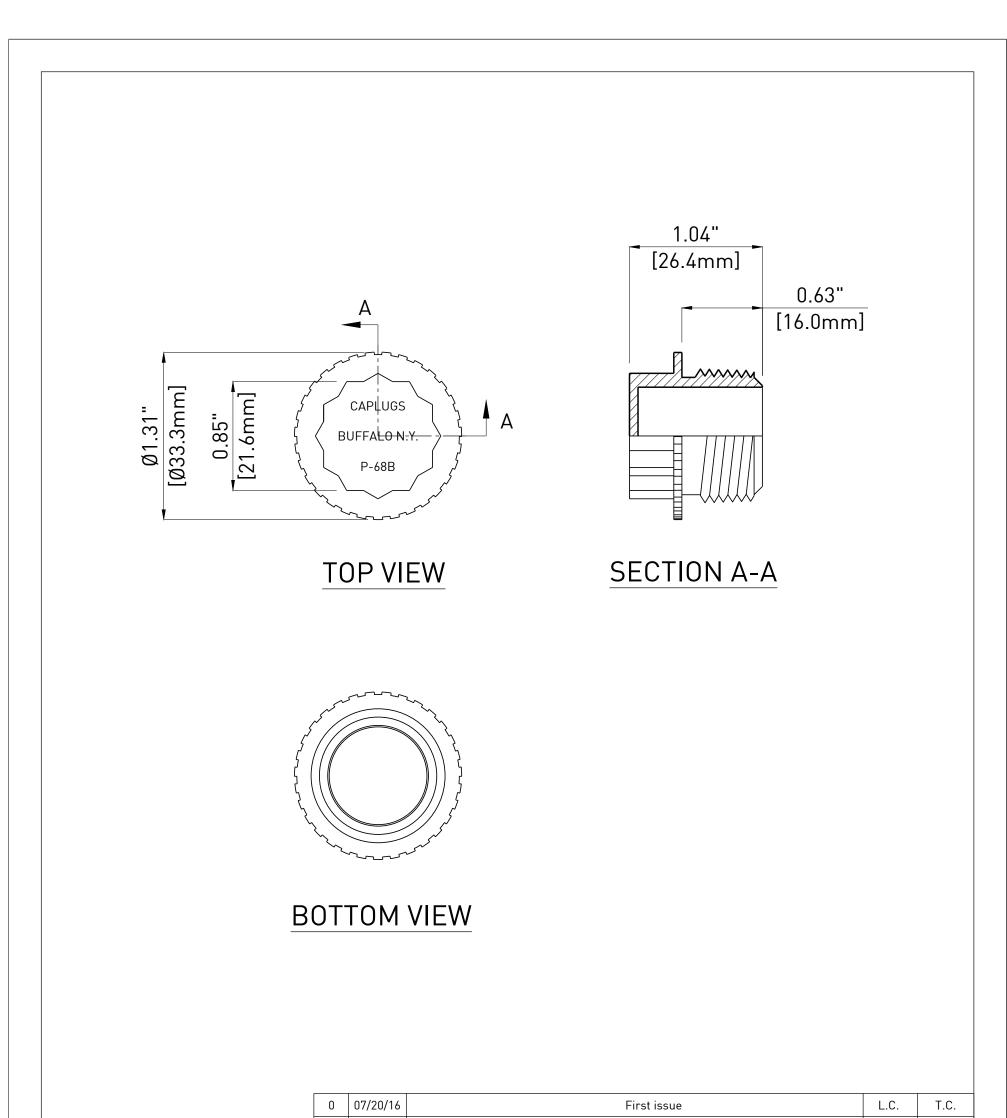
ment :	
LASCO Fit 3/4" NPT PI	-
n : F.MORAGLIA	Checked : T.CICCONE
# : 00-03-01-P	Code : 207060
RICA LLC d may not be reproduced in who ard its rights according to the civ	le or in part. For any other use il and penal previsions of the Law.



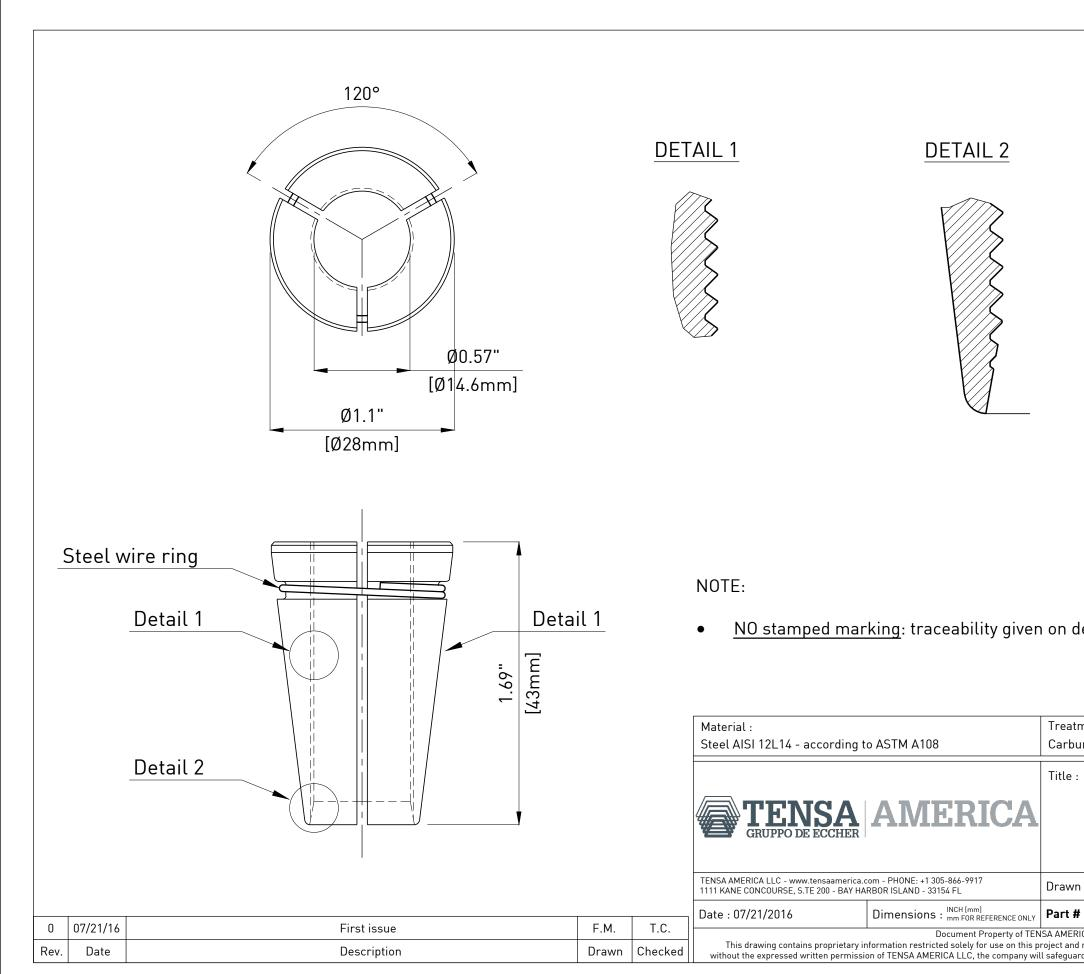
tment :	
3/4" NPT PIPE NIPPLE	
3/4" NPT PI	PE NIPPLE
ın : L.CIVATI	Checked : T.CICCONE
# : 00-03-01-M	Code : -
RICA LLC nd may not be reproduced in who ard its rights according to the civ	le or in part. For any other use vil and penal previsions of the Law.



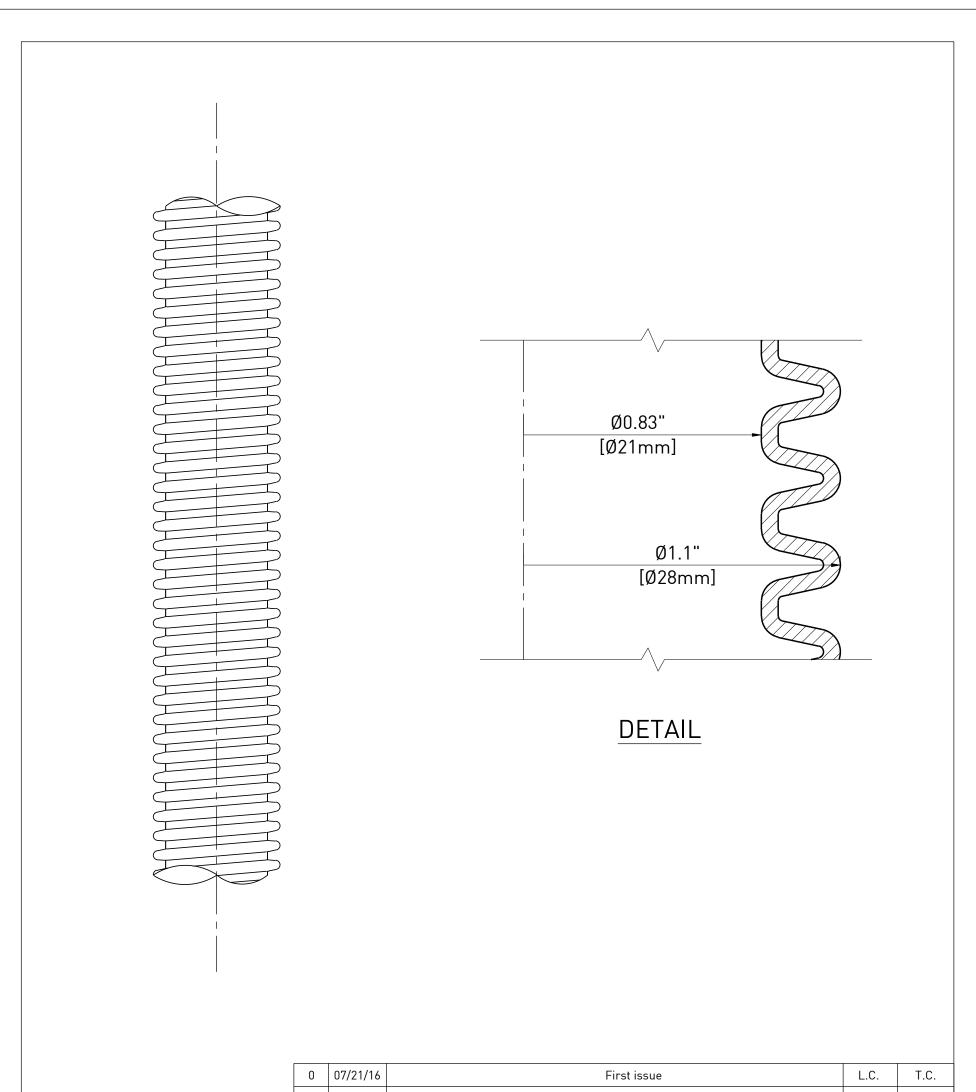
	Rev.	Date		Descri	ption		Drawn	Checked	
NOTE:	Mate SCHI	rial : EDULE 40	PVC			Treatment : -			
<ul> <li>NOTE:</li> <li>This drawing is not intended fo manufacturing purposes;</li> <li>All dimensions are measured;</li> <li>150 psi rated;</li> <li>Temporary item</li> </ul>			O DE ECCHER	AMERICA	Title : Mueller Streamline Co. 3/4" NPT BALL VALVE coupling with 3/4" NPT PIPE NIPPLE 00-03-01				
	TENSA AMERICA LLC - www.tensaamerica.com - PHONE: +1 305-866-9917 1111 KANE CONCOURSE, S.TE 200 - BAY HARBOR ISLAND - 33154 FL				Drawn : L.C	CIVATI Check	ed : T.CIC	CONE	
	Date	: 07/18/201	16	Dimensions : INCH [mm] mm FOR REFERENCE ONLY	Part # : 00-	03-02 Code :	: 107-134		
	Document Property of TENSA AMERICA LLC This drawing contains proprietary information restricted solely for use on this project and may not be reproduced in whole or in part. For any other use without the expressed written permission of TENSA AMERICA LLC, the company will safeguard its rights according to the civil and penal previsions of the Law								



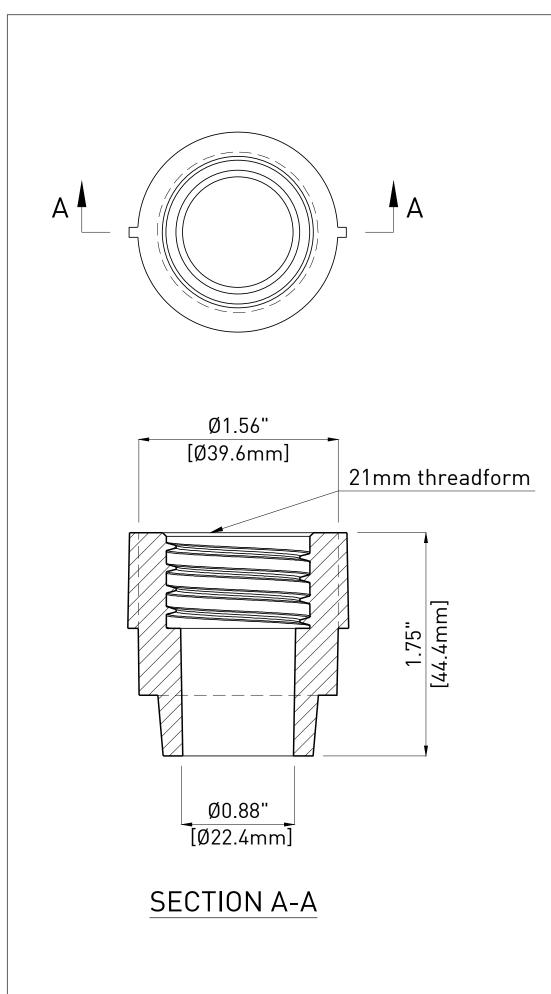
	Rev.	Date		Descri	iption		Drawn	Checked
		erial : Density Po	olyethylene- a	ccording to ASTM D3350		Treatment : -		
<ul> <li>NOTE:</li> <li>This drawing is not intended for manufacturing purposes;</li> <li>All dimensions are measured;</li> <li>150 psi rated</li> </ul>	r	GRUPP	<b>NSA</b> o de eccher	AMERICA		PLUGS (Buffalo NPT PLUG for A	-	-
				.com - PHONE: +1 305-866-9917 ARBOR ISLAND - 33154 FL	Drawn : L.C	CIVATI Chec	ked : T.CIC	CONE
	Date	: 07/20/201	6	Dimensions : INCH [mm] mm FOR REFERENCE ONLY	Part # : 00-	03-03 Code	: P-68B	
		Document Property of TENSA AMERICA LLC This drawing contains proprietary information restricted solely for use on this project and may not be rep without the expressed written permission of TENSA AMERICA LLC, the company will safeguard its rights acco						



delivering boxes	
atment : burizing +Tempering + S	Stress Relieving
3-PARTS	WEDGE
vn : F.MORAGLIA	Checked : T.CICCONE
# : 00-04-00	Code : -
ERICA LLC nd may not be reproduced in who aard its rights according to the civ	le or in part. For any other use vil and penal previsions of the Law.



	Rev.	Date		Descri	ption		Drawn	Checked
NOTE:	Mater Polye		according to A	STM D3350		Treatment : -		
<ul> <li>This drawing is not intended for manufacturing purposes;</li> <li>All dimensions are measured;</li> <li>150 psi rated</li> </ul>		GRUPPO	NSA D DE ECCHER	AMERICA	Title :	GTI 21mm Ho for PT SYST		
				om - PHONE: +1 305-866-9917 RBOR ISLAND - 33154 FL	Drawn : L.C	IVATI Checke	ed : T.CICO	CONE
	Date :	07/21/201	6	Dimensions : INCH [mm] mm FOR REFERENCE ONLY	Part # : 00-	07-03 Code :	220044	
		Document Property of TENSA AMERICA LLC This drawing contains proprietary information restricted solely for use on this project and may not be reproduced in whole or in part. For any other use without the expressed written permission of TENSA AMERICA LLC, the company will safeguard its rights according to the civil and penal previsions of the Law						



## INSTALLATION

#### Preparing the Hole

- 1. Mark the corrugated duct with the location of the Grout Port.
- 2. Drill a 7/8" (22mm) hole in the duct.
- 3. Clean hole and Grout Port.

# Preparing the Socket Welding Device

- 4. Confirm that Socket Welding Device is cool and unplugged.
- 5. Mount correct adapter on Socket Welding Device.
- 6. Place Socket Welding Device in the cradle.
- 7. Connect the Socket Welding Device to the power source.
- 8. Allow to Socket Welding Device to reach its working temperature.

### The Welding Process

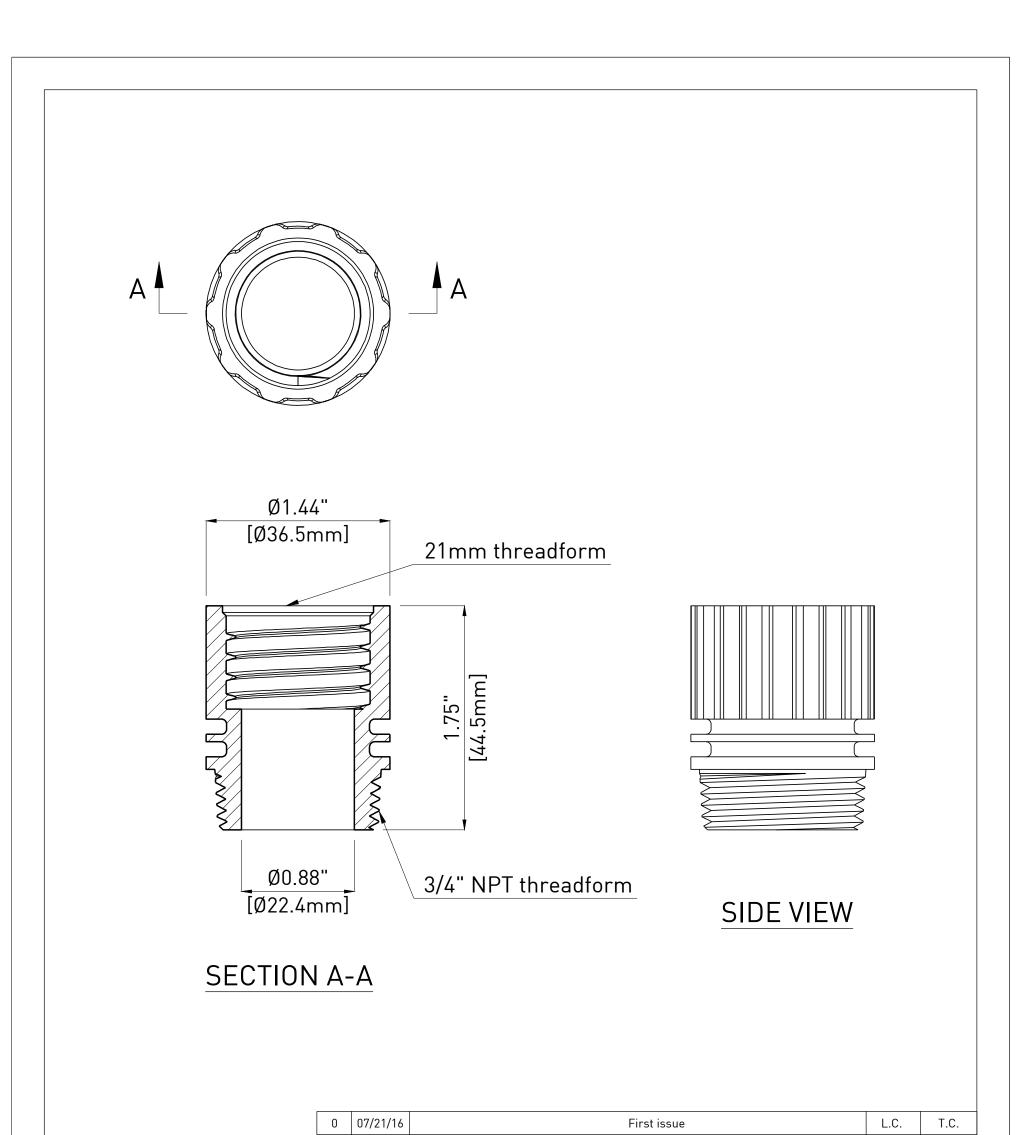
- 9. Simultaneously, insert male adapter of Socket Welding Device into drilled hole and place Grout Port into female adapter.
- 10. Apply light pressure for 20 25 seconds by pushing the Grout Port with the palm of hand.
- 11. Simultaneously, remove Socket Welding Device from drilled hole and Grout Port from female adapter.
- 12. Insert Grout Port into hole until the shoulder is reached. This operation should be carried out as quickly and carefully as possible, within 5 seconds.
- 13. Firmly hold the pieces together for a minimum of 10 seconds. Ensure that the region of the weld is not subjected to any force during this time.

### Cooling

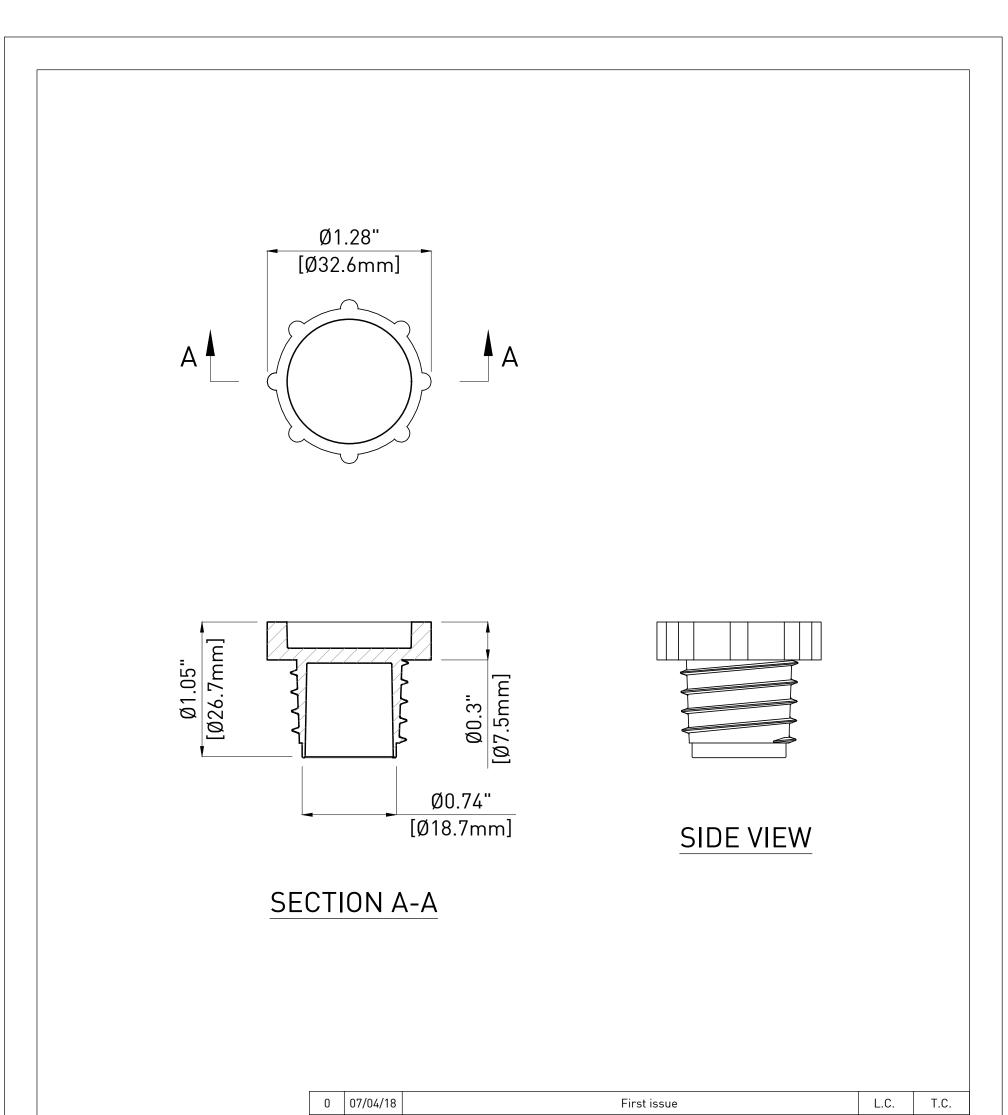
14. Allow the duct and Grout Port to cool for a minimum of 4 minutes. After the cooling time has finished, the Grout Port is connected.

0	07/21/16

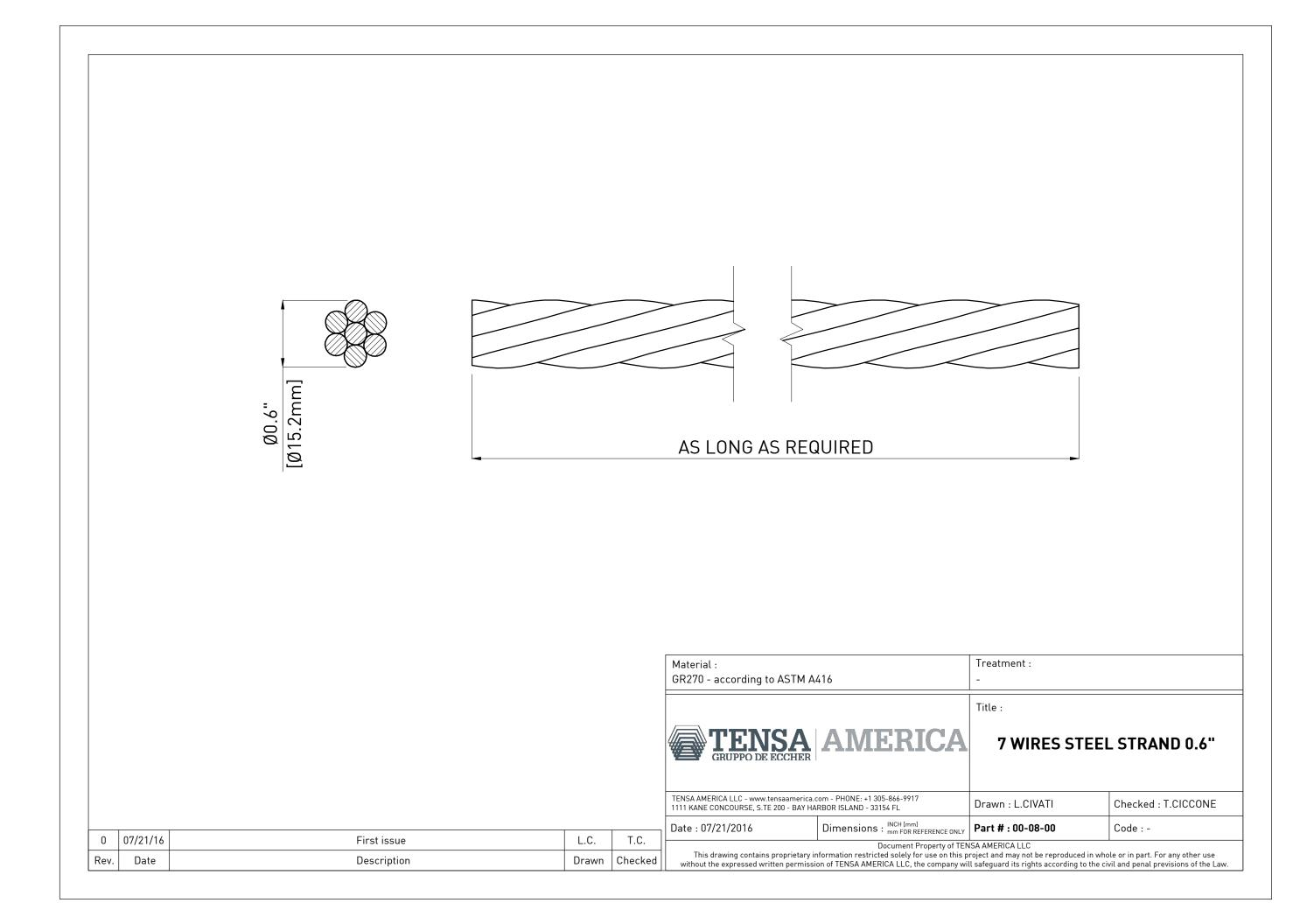
	Rev. Da	Rev. Date Description Drawn					Checked	
NOTE	Material : Polypropyl	lene - according to ,	ASTM D4101		Treatment : -	reatment :		
<ul> <li>NOTE:</li> <li>This drawing is not intended for manufacturing purposes;</li> <li>All dimensions are measured;</li> <li>150 psi rated</li> </ul>		<b>ENSA</b> RUPPO DE ECCHER	AMERICA	Title : GTI 2	21mm PP INLE PORT for PT SY		.ET	
		CA LLC - www.tensaamerica.c NCOURSE, S.TE 200 - BAY HA	om - PHONE: +1 305-866-9917 RBOR ISLAND - 33154 FL	Drawn : L.C	IVATI Check	ed : T.CICC	CONE	
	Date : 07/2	1/2016	Dimensions : [NCH [mm] mm FOR REFERENCE ONLY	Part # : 00-	07-04-P Code	220060		
	Document Property of TENSA AMERICA LLC This drawing contains proprietary information restricted solely for use on this project and may not be reproduced in whole or in part. For any other use without the expressed written permission of TENSA AMERICA LLC, the company will safeguard its rights according to the civil and penal previsions of the La							




	Rev.	Date		Descri	ption		Drawn	Checked
<ul> <li>NOTE:</li> <li>This drawing is not intended for manufacturing purposes;</li> <li>All dimensions are measured;</li> <li>150 psi rated;</li> <li>Temporary item</li> </ul>	Material : Polypropylene - according to ASTM D4101				Treatment : -			
	TENSA AMERICA GRUPPO DE ECCHER AMERICA Title : ADAPTOR							
	TENSA AMERICA LLC - www.tensaamerica.com - PHONE: +1 305-866-9917 1111 KANE CONCOURSE, S.TE 200 - BAY HARBOR ISLAND - 33154 FL				Drawn : L.CIVATI	Checke	ed : T.CICO	CONE
	Date :	: 07/21/201	6	Dimensions : INCH [mm] mm FOR REFERENCE ONLY	Part # : 00-07-05	Code : 2	220068	
	Document Property of TENSA AMERICA LLC This drawing contains proprietary information restricted solely for use on this project and may not be reproduced in whole or in part. For any other use without the expressed written permission of TENSA AMERICA LLC, the company will safeguard its rights according to the civil and penal previsions of the Law.							



	Rev. Da	ite	Descri	ption	Drawn	Checked	
	Material : High Dens	ity Polyethylene- ac	cording to ASTM D3350	Treatment : -			
NOTE:				Title :			
<ul> <li>This drawing is not intended for manufacturing purposes;</li> <li>All dimensions are measured</li> </ul>	TENSA GRUPPO DE ECCHER AMERICA			GTI 21mm hose plug			
		A LLC - www.tensaamerica.c ICOURSE, S.TE 200 - BAY HA	om - PHONE: +1 305-866-9917 RBOR ISLAND - 33154 FL	Drawn : L.CIVATI C	necked : T.CIC	CONE	
	Date : 07/04	4/2018	Dimensions : [NCH [mm] mm FOR REFERENCE ONLY	Part # : 00-07-08 C	ode : 220046		
	Document Property of TENSA AMERICA LLC This drawing contains proprietary information restricted solely for use on this project and may not be reproduced in whole or in part. For any other use without the expressed written permission of TENSA AMERICA LLC, the company will safeguard its rights according to the civil and penal previsions of the Law.						





	er (or trumpet) vered with heat	and duct in the shrink tape.
•	•	d duct to remove components are dry
e tape al ove	around the joir	nat the powdered
he tap et).	e till at least 7	5 mm after the
d and I	press down firr	nly.
nd hea	-	torch, begin at the ially around the
ipe to	cool for two ho	urs prior to usage.
act of	tape with the o	coupler (or trumpet)
ve flow	vs beyond tape	edges.
acks o	r holes are pre	sent in shrink tape
60	Treatment : -	
:		
	NUSA-CPS	HEAT SHRINK
/RAF	of or INTER	NAL PT SYSTEM
/n : L.C	IVATI	Checked : T.CICCONE
#:00-	09-00	Code : HCA-B-75-15-BK
	ot be reproduced in who	le or in part. For any other use vil and penal previsions of the Law.
-		