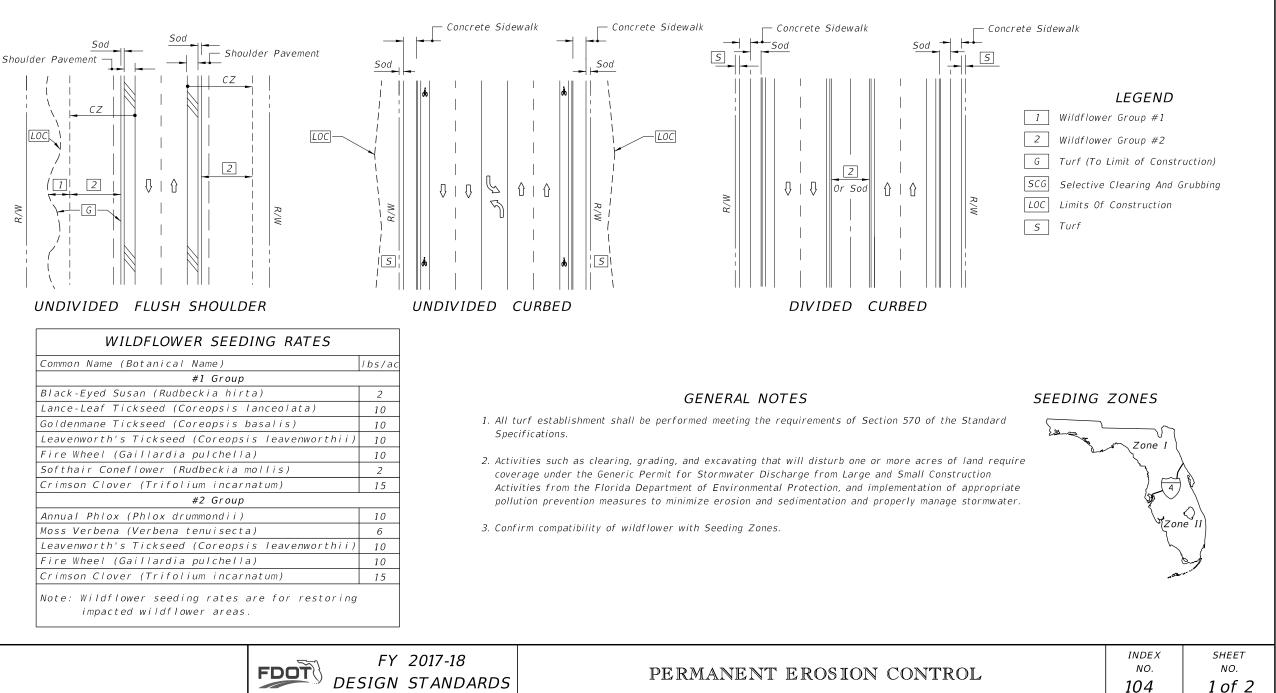


DIVIDED WIDE MEDIAN WITH OR WITHOUT CURBED MEDIAN

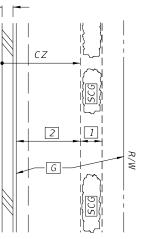


GENERAL	NOTE

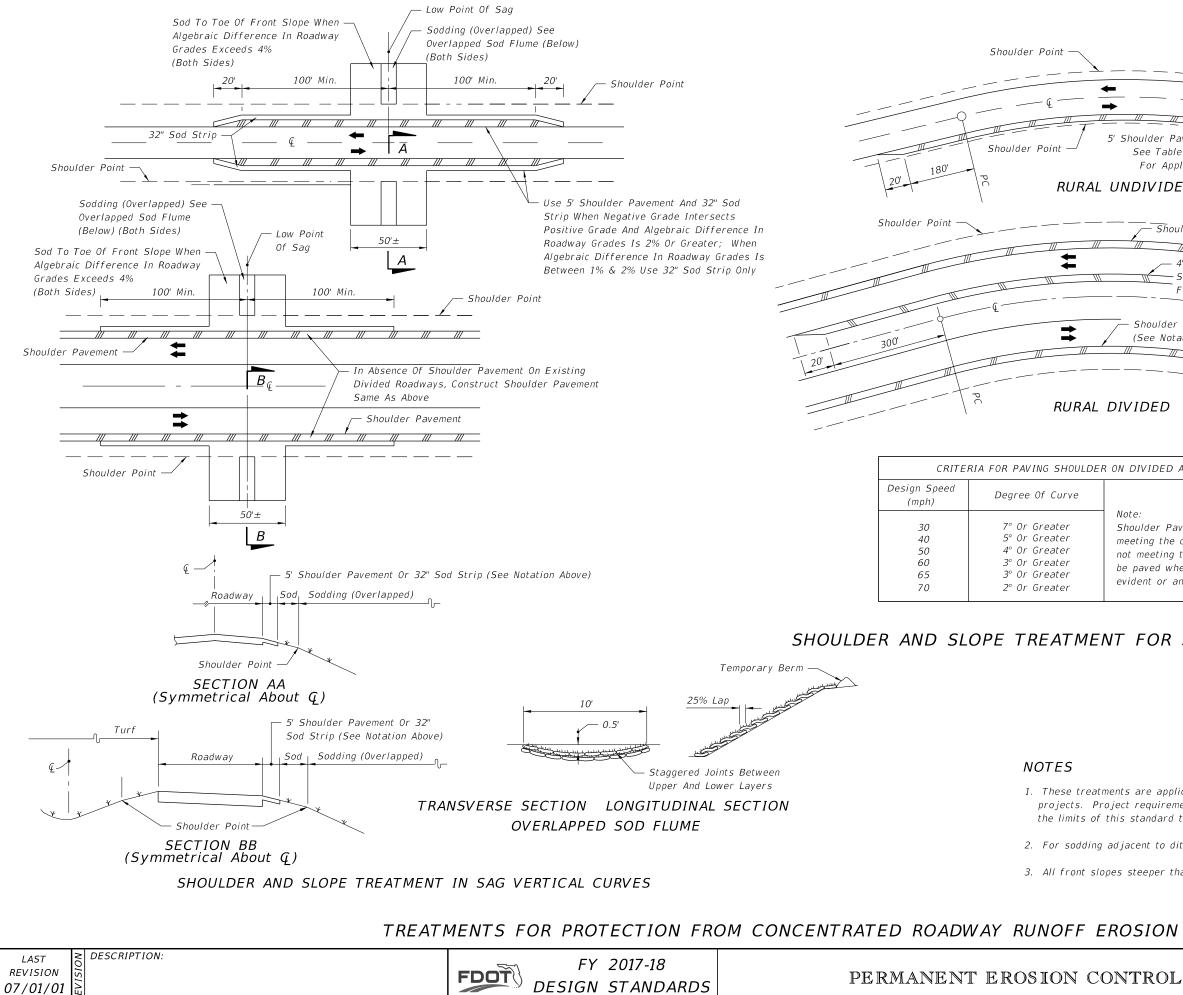
LAST REVISION 07/01/07







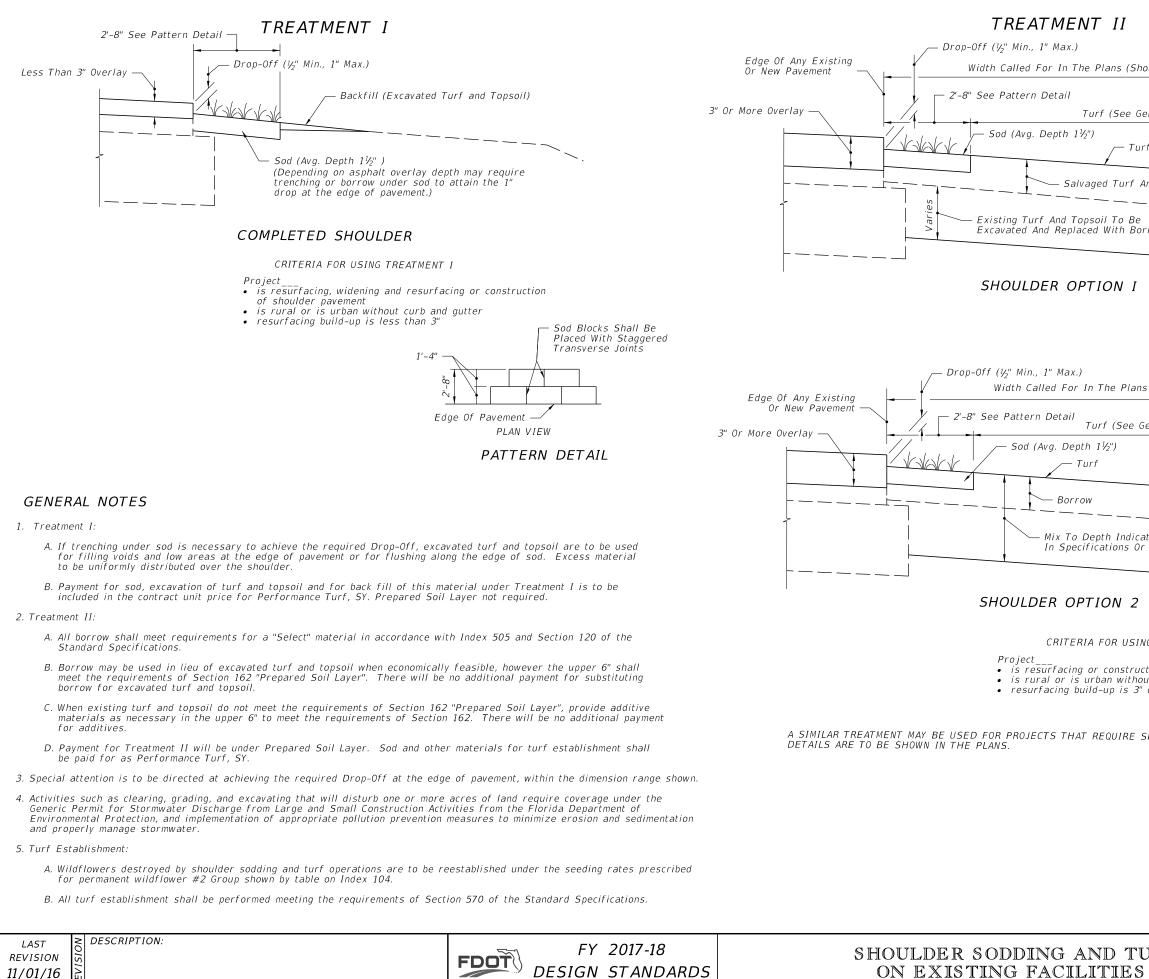




	·			
ilder Pavement — * * * * * * * * * * * * * * * * * *				
For Application 1	80' +			
٩ / ٦	20'	_		
IVIDED				
Shoulder Pavement				
	~			
→ 4' Shoulder Pavement-See	Table Below	For Application.		
Same Applies To Low Side	e On Outside L	Edge Of Pavement		
For Facilities With Unpave	ed Shoulders.			
houlder Pavement				
ee Notation Above)	300'			
		$\sim \frac{1}{1}$		
		20'		
		- -		
DED 4/				
Chauddau		<u> </u>		
Shoulder	oint —			
VIDED AND UNDIVIDED FACILITY	ES			
lder Pavement is required on all	curves			
ng the criteria tabulated. For c				
neeting the criteria, shoulders a	re to			
aved where erosion of the should	der is			
nt or anticipated.				
FOR SUPERELEVAT	ED ROA	ADWAYS		
re applicable to new construction	n reconstruct	ion and RRR		
equirements for shoulder paveme				
andard take precedence.		.y mar enceed		
nt to ditches and at headwalls, see Index No. 281.				
eper than 1:3 are to be sodded.				
ION AND SHOULD	PER RAV	'ELING		
	INDEX	SHEET		
RUI	NO.	NO.		

104

2 of 2



oulder Width Plus 2' Min.)		
en. Note No. 2D)		
f Varies, 2'	Min.	
And Topsoil Excavate	 d Turf And Top (Gap For Draina 	age) —
rrow		
s (Shoulder Width Plus 2' Min.)		
en. Note No. 2D)		
Varies, 2	2' Min.	
ated • Plans		
		` \ `
IG TREATMENT II		
tion of shoulder pavement ut curb and gutter or more		
SHOULDER WIDENING.		
JRF	index no. 105	<i>sнеет</i> <i>NO.</i> 1 of 1