ORIGINATION FORM -

Proposed Revisions to a Standard Plans Index

(Please provide all information — Incomplete forms will be returned)

Contact Information:

Standard Plans:

Date: June 15, 2021 Originator: James McGinnis Phone: (850) 414-4952 Email: james.mcginnis@dot.state.fl.us **Summary of the changes:** Index Number: 102-606 Sheet Number (s): 1 of 1 Index Title: Two-Lane Roadway, Lane Closure Using Temporary Traffic Signals

Sheet 1: Changed Note 5 - "work zone" to "work operation"; Deleted Note 8; Moved the SIDE ROAD INTERSECTION THE WORK ZONE detail to Index 102-600 - Sheet 7.

Commentary / Background:

The duration provisions of the index are intended to apply to the length time needed to perform the specific temporary traffic control work "operation" shown, which is independent of the duration of an overall construction project. The term "Work Zone" is being replaced with "Work Operation" to clarify the intent.

Other Affected Offices / Documents: (Provide name of person contacted)

Yes	NO	
	\checkmark	Other Standard Plans –

- 🔲 🗹 FDOT Design Manual –
- 🔲 🗹 Basis of Estimates Manual –
- Standard Specifications –
- Approved Product List –
- Construction –
- 🔲 🗹 Maintenance –

Origination Package Includes:

(Email or hand deliver package to Rick Jenkins)

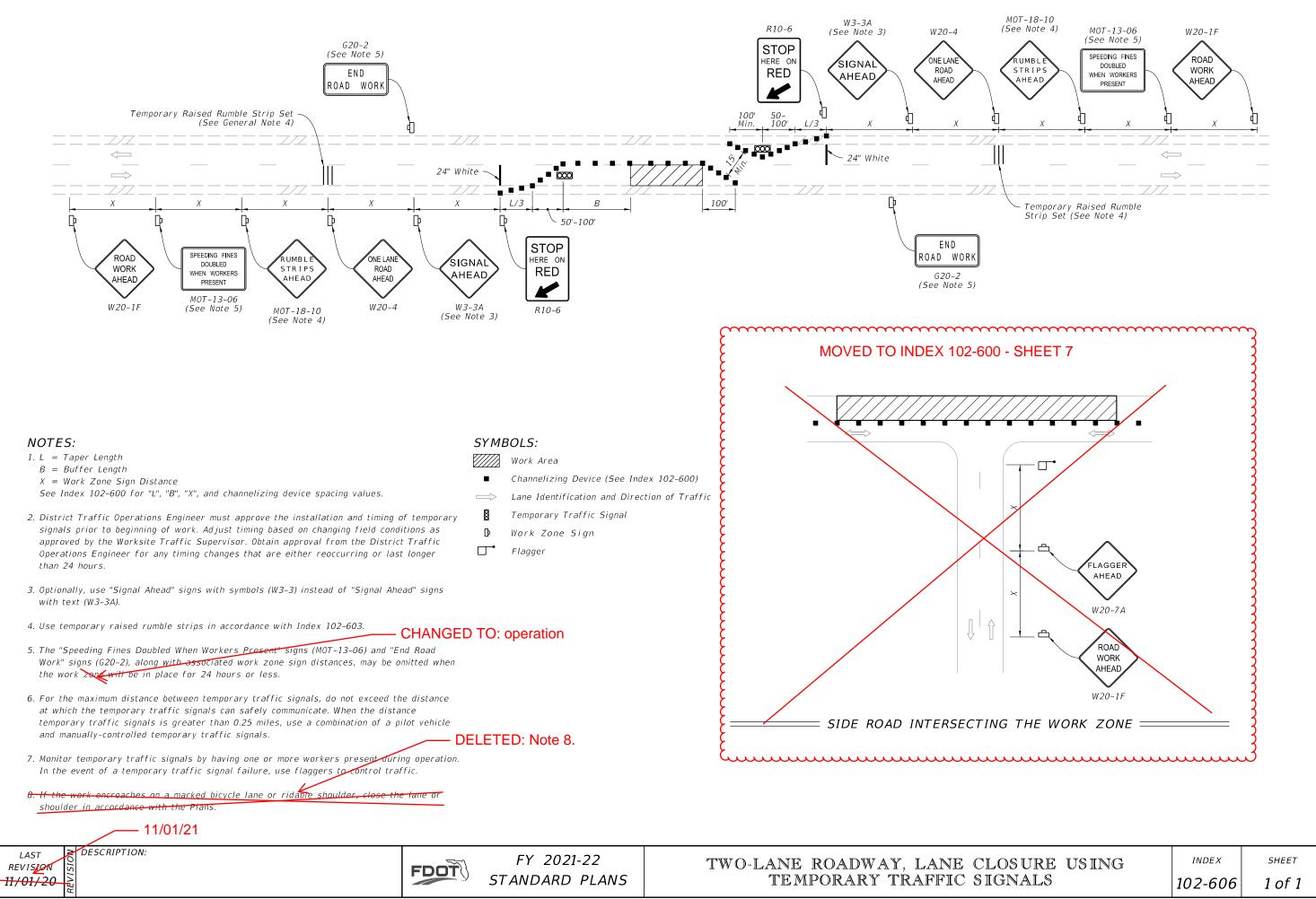
- Yes N/A

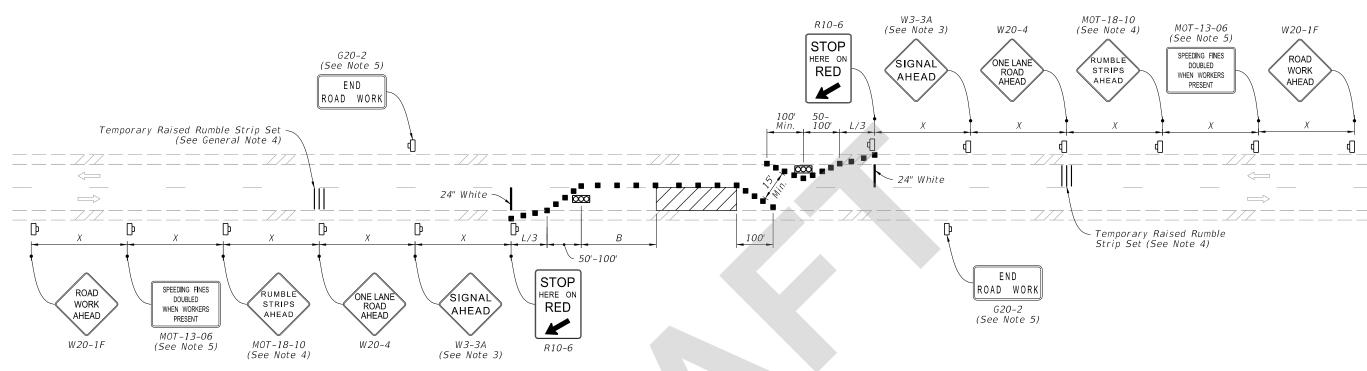
 \square

- Redline Mark-ups
 Proposed Standard Plan Instruction (SPI)
- Revised SPI
 - Other Support Documents

Implementation:

- Design Bulletin (Interim)
- DCE Memo
- Program Mgmt. Bulletin
- ✓ FY-Standard Plans (Next Release)
- Contact the Roadway Design Office for assistance in completing this form Email to: Rick Jenkins <u>rick.jenkins@dot.state.fl.us</u> and Darren Martin <u>darren.martin@dot.state.fl.us</u>



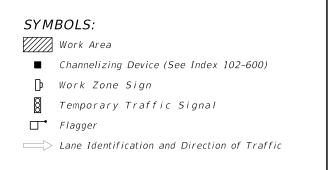


NOTES:

- 1. L = Taper Length
- B = Buffer Length
- X = Work Zone Sign Distance
- See Index 102-600 for "L", "B", "X", and channelizing device spacing values.
- 2. District Traffic Operations Engineer must approve the installation and timing of temporary signals prior to beginning of work. Adjust timing based on changing field conditions as approved by the Worksite Traffic Supervisor. Obtain approval from the District Traffic Operations Engineer for any timing changes that are either reoccurring or last longer than 24 hours.
- 3. Optionally, use "Signal Ahead" signs with symbols (W3-3) instead of "Signal Ahead" signs with text (W3-3A).

- 4. Use temporary raised rumble strips in accordance with Index 102-603.
- 5. The "Speeding Fines Doubled When Workers Present" signs (MOT-13-06) and "End Road Work" signs (G20-2), along with associated work zone sign distances, may be omitted when the work operation will be in place for 24 hours or less.
- 6. For the maximum distance between temporary traffic signals, do not exceed the distance at which the temporary traffic signals can safely communicate. When the distance temporary traffic signals is greater than 0.25 miles, use a combination of a pilot vehicle and manually-controlled temporary traffic signals.
- 7. Monitor temporary traffic signals by having one or more workers present during operation. In the event of a temporary traffic signal failure, use flaggers to control traffic.





JRE USING	INDEX	SHEET
ALS	102-606	1 of 1