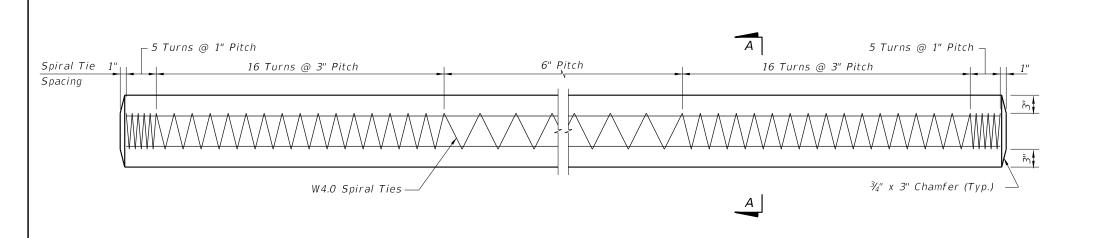
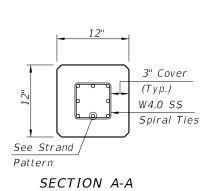
ORIGINATION FORM -

Proposed Revisions to a Standard Plans Index (Please provide all information — Incomplete forms will be returned)

Contact Information:		Standard Plans:
Date: March 12, 2020		Index Number: 455-112
Originator: Cheryl Hudson		Sheet Number (s): 1
Phone: 414-5332		Index Title: 12" CFRP & SS Prestressed Concrete Piles
Email: cheryl.hudson@dot.state.fl.us		
Summary of the changes:		
Added 0.6" HSSS strand		
Commentary / Background:		
Other Affected Offices / Documents: (Provide name of person contacted)		
Yes No		
	Other Standard Plans –	
	FDOT Design Manual – Basis of Estimates Manual –	
	Standard Specifications –	
	Approved Product List –	
	Construction –	
	Maintenance –	
Origination Package Includes:		Implementation:
(Email or hand deliver package to Rick Jenkins) Yes N/A		☐ Design Bulletin (Interim)☐ DCE Memo
	Redline Mark-ups	Program Mgmt. Bulletin
	Proposed Standard Plan Instruction (SPI)	FY-Standard Plans (Next Release)
	Revised SPI	
	Other Support Documents	
———— Contact the Roadway Design Office for assistance in completing this form —————		



ELEVATION

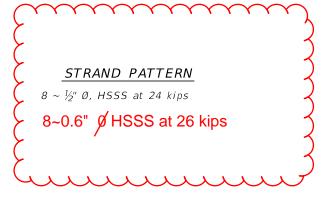


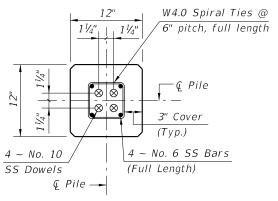
20

REVISION

01/01/16

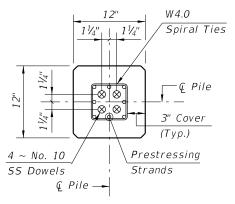
DESCRIPTION:





SECTION D-D

(See Non-Drivable Unforeseen Reinforced Precast Pile Build-Up Detail)



SECTION E-E

(See Drivable Unforeseen Prestressed Precast Pile Splice Detail)

SS PILE SPLICE REINFORCEMENT DETAILS

NOTES:

- 1. Work this Index with Index 455-101 Typical Details and Notes for Square CFRP & SS Prestressed Concrete Piles and Index 455-102 - Square CFRP & SS Prestressed Concrete Pile Splices.
- 2. Any of the given Strand Patterns may be utilized. The strands shall be located as follows:

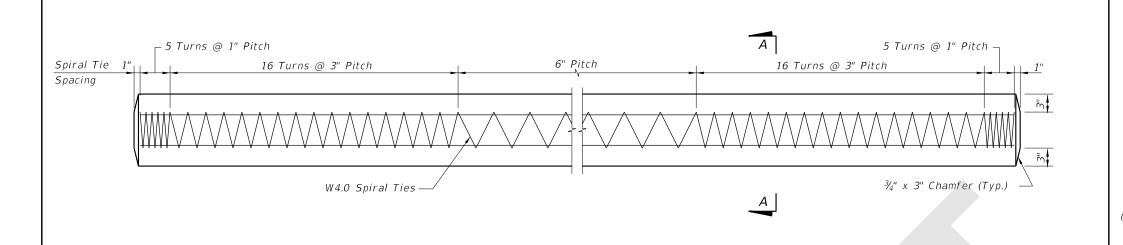
Place one strand at each corner and place the remaining strands equally spaced between the corner strands. The total strand pattern shall be concentric with the nominal concrete section of the pile.

SS PRESTRESSED PILE DETAILS

FY 2020-21 STANDARD PLANS

FDOT

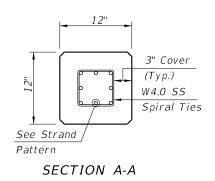
455-112 2 of 2

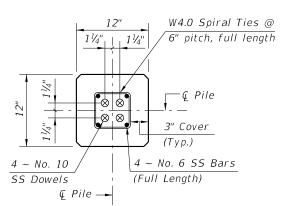


ELEVATION

STRAND PATTERN

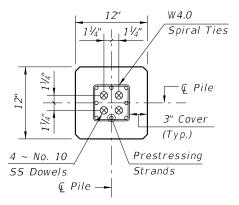
 $8 \sim \frac{1}{2}$ " Ø, HSSS at 24 kips 8 ~ 0.6" Ø, HSSS at 26 kips





SECTION D-D

(See Non-Drivable Unforeseen Reinforced Precast Pile Build-Up Detail)



SECTION E-E

(See Drivable Unforeseen Prestressed Precast Pile Splice Detail)

SS PILE SPLICE REINFORCEMENT DETAILS

NOTES:

- 1. Work this Index with Index 455-101 Typical Details and Notes for Square CFRP & SS Prestressed Concrete Piles and Index 455-102 - Square CFRP & SS Prestressed Concrete Pile Splices.
- 2. Any of the given Strand Patterns may be utilized. The strands shall be located as follows:

Place one strand at each corner and place the remaining strands equally spaced between the corner strands. The total strand pattern shall be concentric with the nominal concrete section of the pile.

SS PRESTRESSED PILE DETAILS

REVISION 11/01/20

DESCRIPTION:

FDOT

FY 2021-22 STANDARD PLANS 12" SQUARE CFRP & SS PRESTRESSED

INDEX 455-112

SHEET 2 of 2