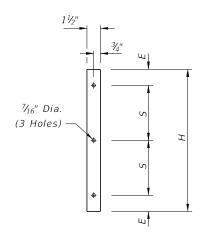
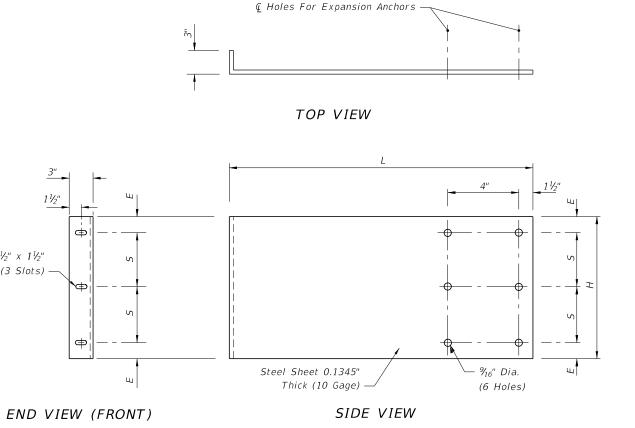


DIMENSIONS				
Skimmer Height as Specified in the Plans				Bolt Spacing
Н	D	E	L	S
Inches				
12	3 ¾ <sub>16</sub>	3	28	3
14	3 ¾ <sub>6</sub>	3	28	4
16	3 ¾ <sub>16</sub>	3	28	5
18	3 ¾ <sub>16</sub>	3	28	6
20	4 ¾ <sub>16</sub>	4	31	6
22	4 ¾ <sub>16</sub>	4	31	7
24	4 ¾6	4	31	8
26	4 ¾ <sub>16</sub>	4	31	9
28	4 ¾ <sub>16</sub>	4	31	10
30	5 ¾ <sub>16</sub>	5	31	10
32	5 ¾ <sub>16</sub>	5	31	11
34	5 ¾ <sub>16</sub>	5	31	12
36	6 ¾6	6	31	12
38	6 ¾ <sub>6</sub>	6	31	13
40	6 ¾6	6	31	14

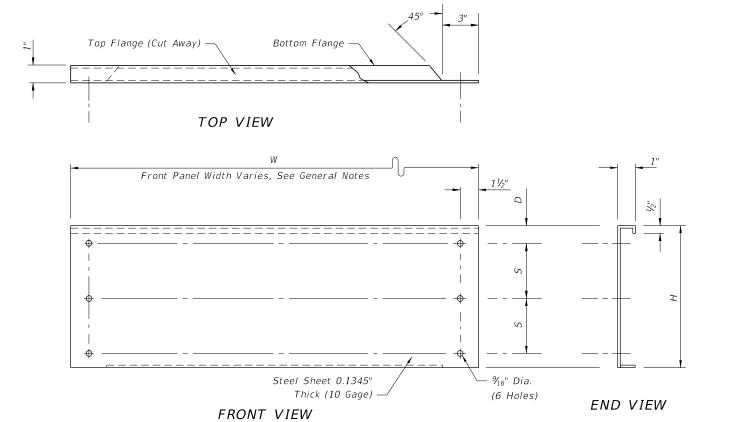


½" Thick x 1½" Wide

FLAT BAR



SIDE PANEL



FRONT PANEL

≥ DESCRIPTION: LAST REVISION 11/01/17

1 1/2"

½" x 1½" (3 Slots) —

фi

FDOT

FY 2018-19 STANDARD PLANS

SKIMMER FOR OUTLET CONTROL STRUCTURES

INDEX 425-070

SHEET 2 of 2