Index 21100 Strip Seal Expansion Joint (Rev. 07/13)

Design Criteria

AASHTO LRFD Bridge Design Specifications, 6th Edition; Structures Design Guidelines (SDG)

Design Assumptions and Limitations

Use Index 21100 in accordance with the requirements of **SDG** 6.4.

Plan Content Requirements

Show Strip Seal Expansion Joints on Superstructure and Approach Slab detail sheets and other sheets as required. Show Sidewalk Cover Plates at all expansion joint locations along sidewalks. Include cross references to **Design Standards** Index 21100.

Complete the following "Strip Seal Expansion Joint Data Table Index No. 21100" using the instructions provided and include the table in the plans. See Introduction I.3 for more information regarding use of Data Tables.

Instructions:

- 1. Total Design Movement shall be the factored movement.
- 2. Include a value for Dimension "A" in the Data Table. Dimension "A" (measured perpendicular to the joint) @ 70°F is normally set at 2 inches to accommodate installation of the neoprene seal and a total design movement up to 3 inches. Set Dimension "A" to account for skews or greater design movement with the following considerations:
 - a. the minimum joint opening in the Direction of Movement is ½ inch for the factored movement;
 - b. the maximum joint opening in the Direction of Travel ("W" per **SDG** 6.4) is 4 inches for the factored movement;
- 3. Dimension A adjustments for 10°F shall be based on the unfactored movements.
- 4. See Figures 1 through 4 for determining the Direction of Movement.

TOTA	IN L DESIGN MOVEM	IDEX NO. 2110 FNT		SKEW ANGLE			
	PERPENDICULAR		MOVEMENT ANGLE α	LEFT SIDE	RIGHT SIDE	DIM. A @ 70°F	DIM. A ADJUSTME PER 10°

Figure 1 Curved Bridge (Single Continuous Unit) with Skewed Joints

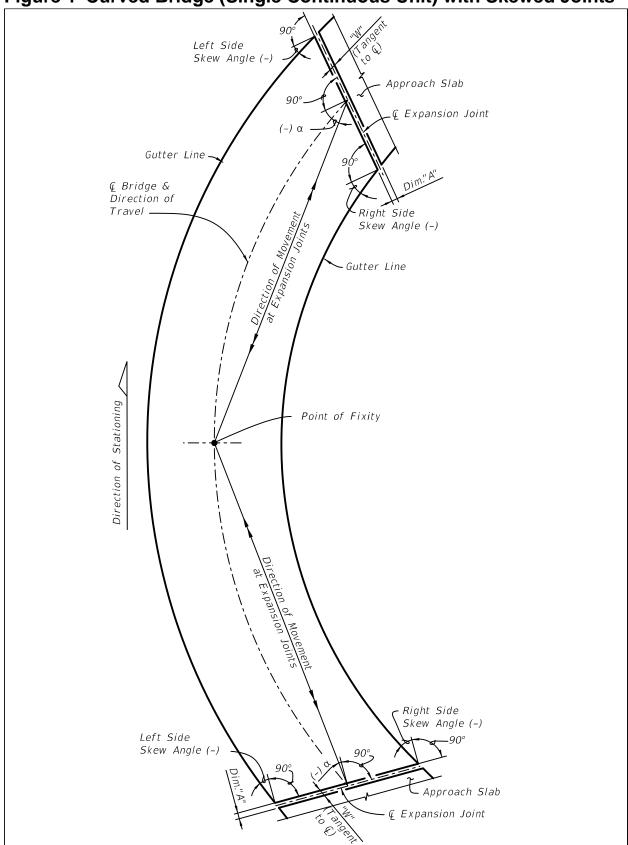


Figure 2 Curved Bridge (Single Continuous Unit) with Radial Joints

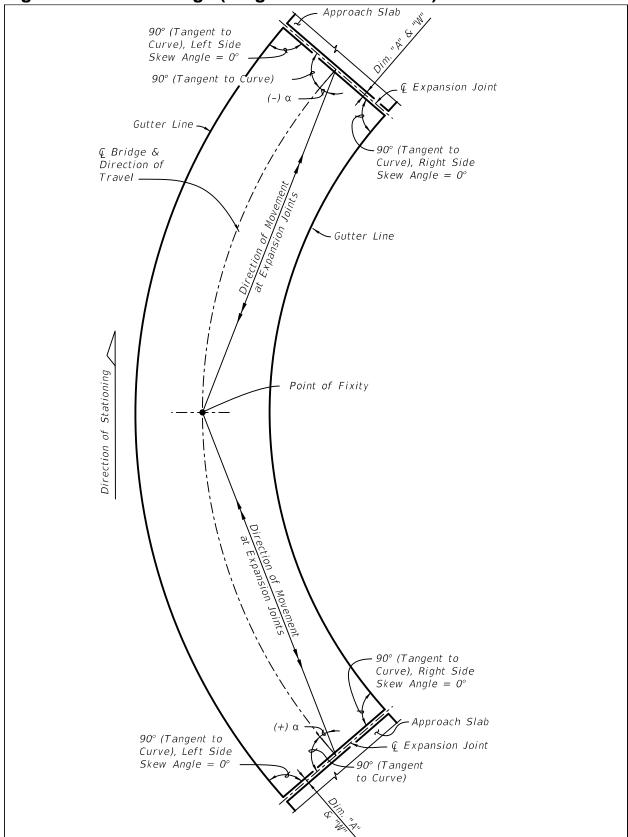


Figure 3 Curved Bridge (Multiple Continuous Units) with Radial Joints

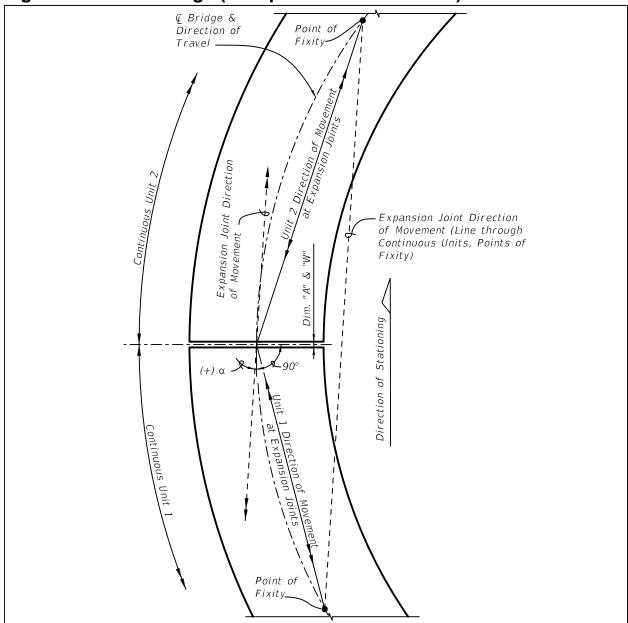
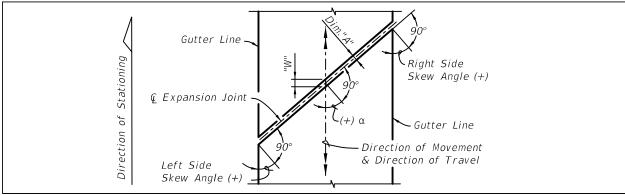


Figure 4 Straight Bridge with Skewed Joints



Payment.

Item number	Item description	Unit Measure
458-1-12	Bridge Deck Expansion Joint; New Construction - F&I Strip Seal Joint System	LF