

District 2 *Ten-Year ITS Cost Feasible Plan*2009



Statewide

District

Statewide

\$9.43 (2013) (DITS) \$0.59 (2013) (DITS) \$0.59 (2013) (DDR)

St. John Bluff Road Freeway Incident Management

Const – CEI – CEI –

2132745

I-295

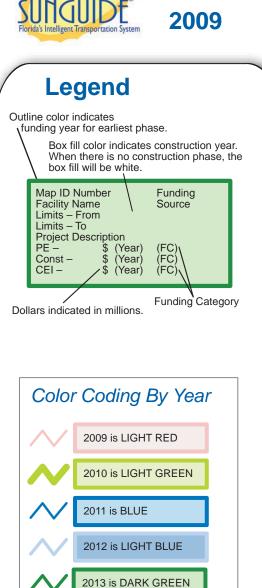
St. Johns County Line

System and Telecom PE – \$0.78 (2011) (ACEN)

Advanced Traveler Information System

Const – \$1.98 (2009) (ACSA)

Const – \$0.37 (2009) (GMR)



2014 is YELLOW

2016 is ORANGE

2017 is DARK BLUE


2018 is RED

2019 is BROWN

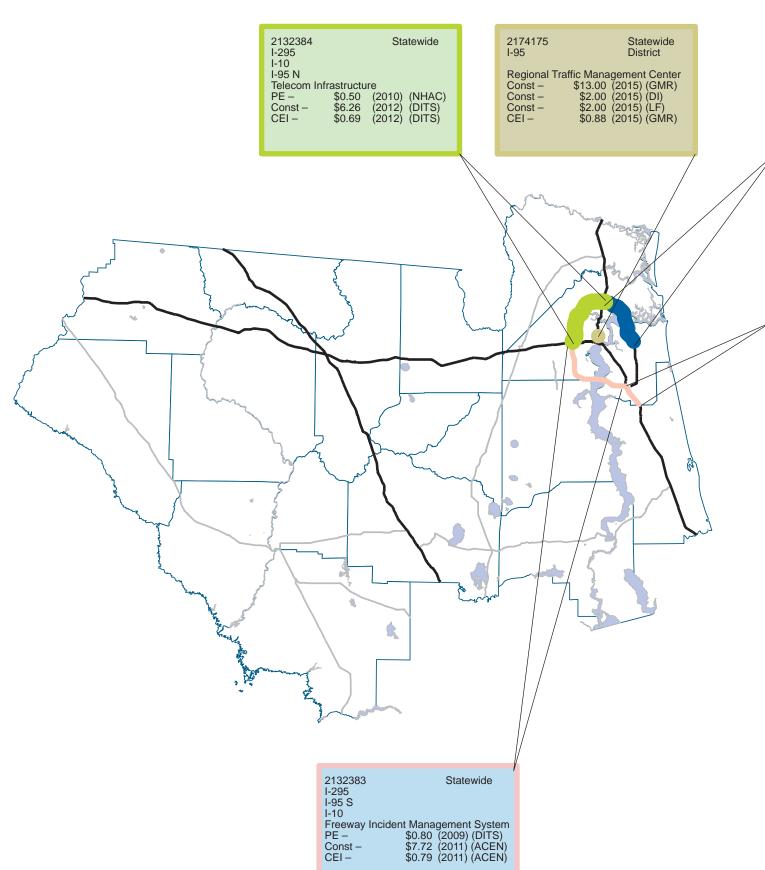
ITS Corridors

Other Major Roadways

2015 is DARK YELLOW



4177351 Other **ITS Operations** Operations - \$0.02 (2009) (NHAC) Operations - \$0.81 (2009) (DITS)
Operations - \$0.98 (2010) (DITS)
Operations - \$1.01 (2011) (DITS) Operations – \$1.03 (2012) (DITS) Operations – \$1.06 (2013) (DITS) Operations – \$1.09 (2014) (DITS) Operations – \$1.12 (2015) (DITS) Operations - \$1.15 (2016) (DITS) Operations – \$1.18 (2017) (DITS)
Operations – \$1.21 (2018) (DITS) 4177352 Other ITS Equipment Replacement Replacement – \$0.06 (2009) (NHAC) Replacement – \$0.03 (2009) (DITS) Replacement - \$2.48 (2011) (DITS) Replacement - \$0.03 (2014) (DITS) Replacement - \$3.31 (2015) (DITS) Replacement - \$1.88 (2016) (DITS) Replacement - \$1.51 (2017) (DITS) 4242001 Statewide I-95/I-295/I-10 Rapid Incident Scene Clearance Operations - \$0.10 (2009) (DITS)



2009-2019 Ten-Year ITS Cost Feasible Plan

District Two

FIN	Facility	Project Limits	Description	Type	Phase	FY 09	FY 10	FY 11	FY 12	FY 13	FY 14	FY 15	FY 16	FY 17	FY 18	FY 19	Total	Category	Fund Source
2091683	SR 9A	I-95 to St.John Bluff Road	Freeway Incident Management System and Telecom	FMS	PE			\$0.78									\$0.78	ACEN	Statewide
2091683	SR 9A	I-95 to St.John Bluff Road	Freeway Incident Management System and Telecom	FMS	CONST					\$9.43							\$9.43	DITS	Statewide
2091683	SR 9A	I-95 to St.John Bluff Road	Freeway Incident Management System and Telecom	FMS	CEI					\$0.59							\$0.59	DITS	Statewide
2091683	SR 9A	I-95 to St.John Bluff Road	Freeway Incident Management System and Telecom	FMS	CEI					\$0.59							\$0.59	DDR	District
2132383	I-295	I-95 S to I-10	Freeway Incident Management System	FMS	PE	\$0.80											\$0.80	DITS	Statewide
2132383	I-295	I-95 S to I-10	Freeway Incident Management System	FMS	CONST			\$7.72									\$7.72	ACEN	Statewide
2132383	I-295	I-95 S to I-10	Freeway Incident Management System	FMS	CEI			\$0.79									\$0.79	ACEN	Statewide
2132384	I-295	I-10 to I-95N	Telecom Infrastructure	COM	PE		\$0.50										\$0.50	NHAC	Statewide
2132384	I-295	I-10 to I-95N	Telecom Infrastructure	COM	CONST				\$6.26								\$6.26	DITS	Statewide
2132384	I-295	I-10 to I-95N	Telecom Infrastructure	COM	CEI				\$0.69								\$0.69	DITS	Statewide
2132745	I-95	St. Johns County Line to I-295	Advanced Traveler Information System	FMS	CONST	\$1.98											\$1.98	ACSA	Statewide
2132745	I-95	St. Johns County Line to I-295	Advanced Traveler Information System	FMS	CONST	\$0.37											\$0.37	GMR	Statewide
2174175	I-95		Regional Traffic Management Center	FMS	CONST							\$13.00					\$13.00	GMR	Statewide
2174175	I-95		Regional Traffic Management Center	FMS	CONST							\$2.00					\$2.00	DI	Statewide
2174175	I-95		Regional Traffic Management Center	FMS	CONST							\$2.00					\$2.00	LF	District
2174175	I-95		Regional Traffic Management Center	FMS	CEI							\$0.88					\$0.88	GMR	Statewide
4242001	I-95/I-295/I-10		Rapid Incident Scene Clearance	FMS	Operations	\$0.10											\$0.10	DITS	Statewide
4177351			ITS Operations	OPS	Operations	\$0.02											\$0.02	NHAC	Other
4177351			ITS Operations	OPS	Operations	\$0.81	\$0.98	\$1.01	\$1.03	\$1.06	\$1.09	\$1.12	\$1.15	\$1.18	\$1.21		\$10.63	DITS	Other
4177352			ITS Equipment Replacement	EQIP	Replacement	\$0.06											\$0.06	NHAC	Other
4177352			ITS Equipment Replacement	EQIP	Replacement	\$0.03		\$2.48			\$0.03	\$3.31	\$1.88	\$1.51			\$9.24	DITS	Other

Statewide Funded Projects (S)	\$3.25	\$0.50	\$9.29	\$6.95	\$10.02	\$0.00	\$15.88	\$0.00	\$0.00	\$0.00	\$0.00
District Funded Project (D)	\$0.00	\$0.00	\$0.00	\$0.00	\$0.59	\$0.00	\$2.00	\$0.00	\$0.00	\$0.00	\$0.00
Other (ITS Operations)	\$0.93	\$0.98	\$1.01	\$1.03	\$1.06	\$1.09	\$1.12	\$1.15	\$1.18	\$1.21	\$0.00
Other (ITS Equipment Replacement)	\$0.03	\$0.00	\$2.48	\$0.00	\$0.00	\$0.03	\$3.31	\$1.88	\$1.51	\$0.00	\$0.00
Total Cost Feasible Projects (S + D)	\$3.25	\$0.50	\$9.29	\$6.95	\$10.61	\$0.00	\$17.88	\$0.00	\$0.00	\$0.00	\$0.00

3/31/2009