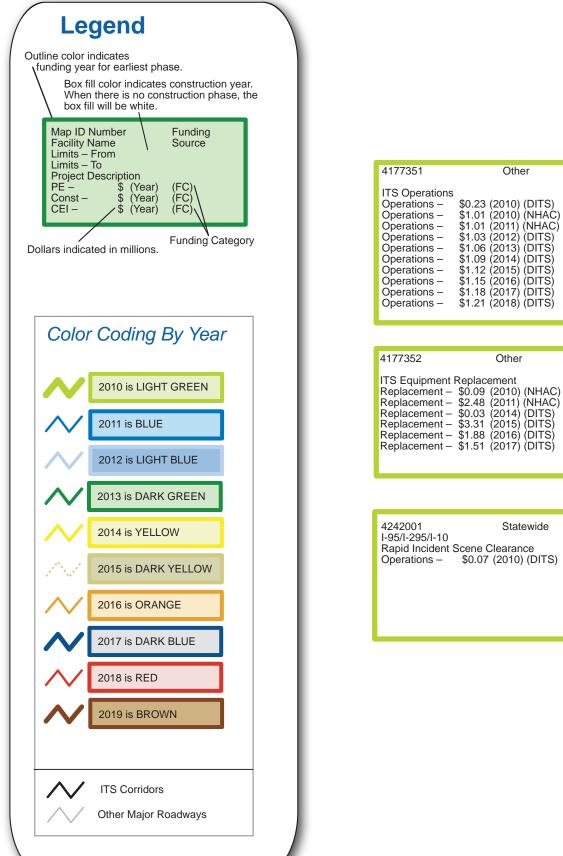


## **District 2**

Ten-Year ITS Cost Feasible Plan 2010



Other	
s \$0.23 (2010) (DITS) \$1.01 (2010) (NHAC) \$1.01 (2011) (NHAC) \$1.03 (2012) (DITS) \$1.06 (2013) (DITS) \$1.09 (2014) (DITS) \$1.12 (2015) (DITS) \$1.15 (2016) (DITS) \$1.18 (2017) (DITS) \$1.21 (2018) (DITS)	
Other	
t Replacement - \$0.09 (2010) (NHAC) - \$2.48 (2011) (NHAC) - \$0.03 (2014) (DITS) - \$3.31 (2015) (DITS) - \$1.88 (2016) (DITS) - \$1.51 (2017) (DITS)	A make the second secon

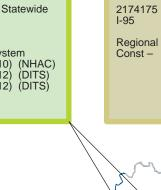
Other

Statewide

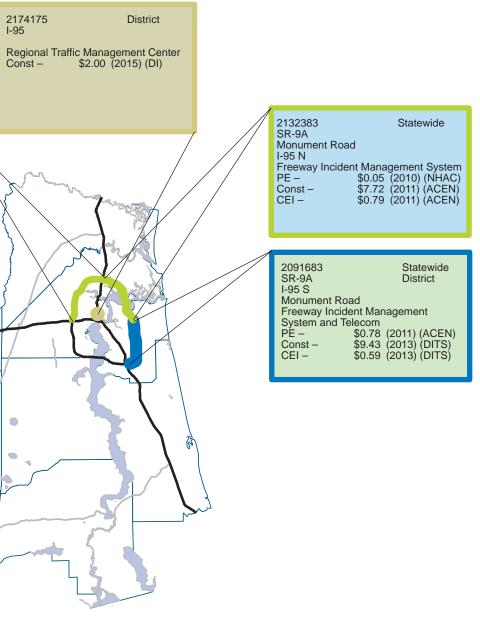
2132384 I-295		Sta	atewide	
I-10				
I-95 N				
Freeway N				
PE –			(NHAC)	
Const –		(2012)		
CEI –	\$0.69	(2012)	(DITS)	

È

, 5







## 2010-2020 Ten-Year ITS Cost Feasible Plan

## **District Two**

FIN	Facility	Project Limits	Description	Туре	Phase	FY 10	FY 11	FY 12	FY 13	FY 14	FY 15	FY 16	FY 17	FY 18	FY 19	FY 20	Total	Category	Fund Source
2091683	SR 9A	I-95 S to Monument Road	Freeway Incident Management System and	FMS	PE		\$0.78										\$0.78	ACEN	Statewide
			Telecom																
2091683	SR 9A	I-95 S to Monument Road	Freeway Incident Management System and	FMS	CONST				\$9.43								\$9.43	DITS	Statewide
			Telecom																
2091683	SR 9A	I-95 S to Monument Road	Freeway Incident Management System and	FMS	CEI				\$0.59								\$0.59	DITS	Statewide
			Telecom																
2132383	SR 9A	Monument Road to I-95 N	Freeway Incident Management System	FMS	PE	\$0.05											\$0.05	NHAC	Statewide
2132383	SR 9A	Monument Road to I-95 N	Freeway Incident Management System	FMS	CONST		\$7.72										\$7.72	ACEN	Statewide
2132383	SR 9A	Monument Road to I-95 N	Freeway Incident Management System	FMS	CEI		\$0.79										\$0.79	ACEN	Statewide
2132384	I-295	I-10 to I-95N	Freeway Management System	FMS	PE	\$0.50											\$0.50	NHAC	Statewide
2132384	I-295	I-10 to I-95N	Freeway Management System	FMS	CONST			\$6.26									\$6.26	DITS	Statewide
2132384	I-295	I-10 to I-95N	Freeway Management System	FMS	CEI			\$0.69									\$0.69	DITS	Statewide
2174175	I-95		Regional Traffic Management Center	FMS	CONST						\$2.00						\$2.00	DI	District
4242001	I-95/I-295/I-1	10	Rapid Incident Scene Clearance	FMS	Operations	\$0.07											\$0.07	DITS	Statewide
4177351			ITS Operations	OPS	Operations	\$1.01	\$1.01										\$2.02	NHAC	Other
4177351			ITS Operations	OPS	Operations	\$0.23		\$1.03	\$1.06	\$1.09	\$1.12	\$1.15	\$1.18	\$1.21			\$8.06	DITS	Other
4177352			ITS Equipment Replacement	EQIP	Replacement	\$0.09	\$2.48			İ		İ					\$2.57	NHAC	Other
4177352			ITS Equipment Replacement	EQIP	Replacement					\$0.03	\$3.31	\$1.88	\$1.51	Ì	Ī		\$6.73	DITS	Other

Statewide Funded Projects (S)	\$0.55	\$9.29	\$6.95	\$10.02	\$0.00	\$0.00	\$0.00	\$0.00
District Funded Project (D)	\$0.00	\$0.00	\$0.00	\$0.00	\$0.00	\$2.00	\$0.00	\$0.00
Other (ITS Operations)	\$1.31	\$1.01	\$1.03	\$1.06	\$1.09	\$1.12	\$1.15	\$1.18
Other (ITS Equipment Replacement)	\$0.09	\$2.48	\$0.00	\$0.00	\$0.03	\$3.31	\$1.88	\$1.51
Total Cost Feasible Projects (S + D)	\$0.55	\$9.29	\$6.95	\$10.02	\$0.00	\$2.00	\$0.00	\$0.00

\$0.00	\$0.00	\$0.00
\$0.00	\$0.00	\$0.00
\$1.21	\$0.00	\$0.00
\$0.00	\$0.00	\$0.00
\$0.00	\$0.00	\$0.00